



Ashoka Buildcon Ltd.

Investor Presentation

February 2024







This presentation has been prepared by and is the sole responsibility of Ashoka Buildcon Limited (the "Company"). By accessing this presentation, you are agreeing to be bound by the trailing restrictions.

This presentation does not constitute or form part of any offer or invitation or inducement to sell or issue, or any solicitation of any offer or recommendation to purchase or subscribe for, any securities of the Company, nor shall it or any part of it or the fact of its distribution form the basis of, or be relied on in connection with, any contract or commitment thereof. In particular, this presentation is not intended to be a prospectus or offer document under the applicable laws of any jurisdiction, including India. No representation or warranty, express or implied, is made as to, and no reliance should be placed on, the fairness, accuracy, completeness or correctness of the information or opinions contained in this presentation. Such information and opinions are in all events not current after the date of this presentation. There is no obligation to update, modify or amend this communication or to otherwise notify the recipient if the information, opinion, projection, forecast or estimate set forth herein, changes or subsequently becomes inaccurate.

Certain statements contained in this presentation that are not statements of historical fact constitute "forward-looking statements." You can generally identify forward looking statements by terminology such as "aim", "anticipate", "believe", "continue", "could", "estimate", "expect", "intend", "may", "objective", "goal", "plan", "potential", "project", "pursue", "shall", "should", "will", "would", or other words or phrases of similar import. These forward-looking statements involve known and unknown risks, uncertainties, assumptions and other factors that may cause the Company's actual results, performance or achievements to be materially different from any future results, performance or achievements expressed or implied by such forward-looking statements or other projections. Important factors that could cause actual results, performance or achievements to differ materially include, among others: (a) our ability to successfully implement our strategy, (b) our growth and expansion plans, (c) changes in regulatory norms applicable to the Company, (d) technological changes, (e) investment income, (f) cash flow projections, and (g) other risks.

This presentation is for general information purposes only, without regard to any specific objectives, financial situations or informational needs of any particular person. The Company may alter, modify or otherwise change in any manner the content of this presentation, without obligation to notify any person of such change or changes.



Q3 FY24 Business Highlights











- Receipt of Certificate of CoD for HAM Project of NHAI in October 2023 for Four Laning Tumkur Shivamogga section in Karnataka (Package III)
 - The Project is executed by Ashoka Banwara Bettadahalli Road Private Limited (SPV)
 - The SPV is eligible for receipt of Annuity payments from NHAI for the operation period of 15 years at the interval of every 6 months from the date of achievement of CoD
 - Also the said SPV has received a Provisional Certificate for completion of 39.05 KMs out of total Project stretch of 48.51 KMs
- Receipt of Letter of Award from MSEDCL in October 2023
 - Ocompany has received Letters of Award (LoA) from Maharashtra State Electricity Distribution Company Limited (MSEDCL) for Development of Distribution Infrastructure in the state of Maharashtra for Osmanabad Circle for consideration of Rs. 125.39 cr
- Receipt of an EPC Order for construction of Cable Stayed Bridge from Government of Telangana, Roads and Building Departments in October 2023
 - Company has received an order for construction of Cable Stayed Bridge from Government of Telangana, Roads and Building Departments in October 2023 for a total consideration of Rs. 146.02 cr
- Receipt of Certificate of CoD for HAM Project of NHAI in November 2023 for Four Laning Tumkur Shivamogga section in Karnataka (Package I)
 - Declaration of October 18, 2023 as the CoD for stretch of 7.55 KMs vide letter issued by Independent Engineer on November 21, 2023, in addition to stretch of 34.730 KMs already received w.e.f. October 26, 2021 (First CoD)
 - The Project is executed by Ashoka Mallasandra Karadi Private Limited (SPV)
 - The SPV is eligible for receipt of Annuity payments from NHAI for the additional portion from the First COD date itself





- Receipt of Letter of Award from CIDCO in January 2024
 - Company has received Letter of Acceptance (LoA) from City & Industrial Development Corporation of Maharashtra Limited (CIDCO) for Design and construction of Stilt Bridge for Eastern Connectivity for Navi Mumbai International Airport (NMIA) in Joint Venture for total consideration of Rs. 662.55 cr
- Sale/disposal of stake held in Unison Enviro Private Limited in February 2024
 - Ashoka Buildcon Limited along-with an investment fund managed by Morgan Stanley India Infrastructure (MSII), has sold to Mahanagar Gas Limited ("MGL") 100% stake held by the Company and MSII in Unison Enviro Private Limited, a subsidiary of the Company.
 - The deal has been closed at an equity consideration of Rs.562.09 Crore, out of which the Company has received Rs. 286.67 Crore for its 51% stake.
- Receipt of Letter of Award for National Highways Authority of India Project in February 2024
 - Company has received of Letter of Award for the project Six laning of Aurangabad to Bihar-Jharkhand Border (Chordaha), Section of NH-2 (PKG -1), in the state of Bihar under Bharatmala on EPC mode for a total consideration of Rs. 520 cr



Q3 & 9M FY24 Financial Performance Highlights

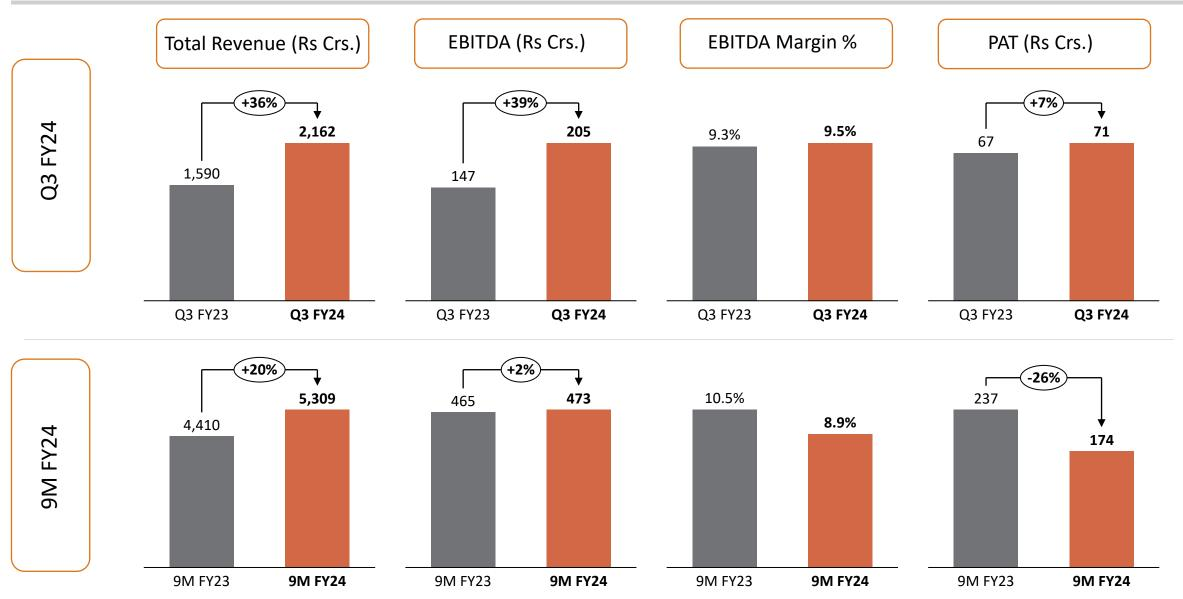






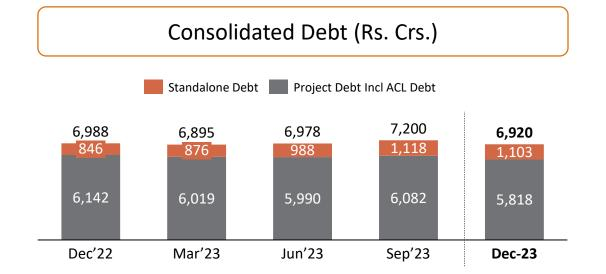




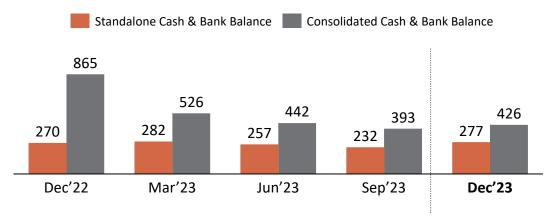








Cash & Bank Balance Break up (Rs. Crs.)



Consolidated Debt Breakup (Rs. Crs.)



Standalone Debt Breakup (Rs. Crs.)





Standalone Profit & Loss Statement



Particulars (Rs. Crs.)	Q3 FY24	Q3 FY23	Y-o-Y	Q2 FY24	Q-o-Q	9M FY24	9M FY23	Y-o-Y
Revenue from Operations	2,133.5	1,559.1	37%	1,561.3	37%	5,226.8	4,328.8	21%
Other Income	28.5	30.9		28.4		82.2	81.3	
Total Revenue	2,162.0	1,590.0	36%	1,589.7	36%	5,309.0	4,410.1	20%
Operating Expenses	1,866.6	1,367.4		1,314.0		4,516.7	3,720.5	
Employee Cost	60.3	50.7		57.9		173.7	144.5	
Other Expenses	30.2	24.4		45.4		145.9	80.2	
EBITDA	205.0	147.5	39%	172.3	19%	472.8	464.9	2%
EBITDA Margin	9.5%	9.3%		10.8%		8.9%	10.5%	
Depreciation	27.6	19.9		24.7		74.5	54.9	
Finance Cost	62.0	38.7		52.7		166.1	94.5	
Profit Before Tax	115.4	88.9	30%	94.9	22%	232.2	315.5	-26%
Tax	28.7	22.2		23.7		58.0	79.0	
Profit After Tax	86.7	66.7	30%	71.2	22%	174.3	236.5	-26%
PAT Margin	4.0%	4.2%		4.5%		3.3%	5.4%	



Consolidated Profit & Loss Statement



Particulars (Rs. Crs.)	Q3 FY24	Q3 FY23	Y-o-Y	Q2 FY24	Q-o-Q	9M FY24	9M FY23	Y-o-Y
Revenue from Operations	2,657.1	1,955.8	36%	2,154.3	23%	6,746.6	5,642.5	20%
Other Income	41.8	40.6		41.0		120.8	114.7	
Total Revenue	2,698.9	1,996.4	35%	2,195.3	23%	6,867.4	5,757.2	19%
Operating Expenses	1,889.5	1,332.1		1,427.7		4,584.3	3,826.5	
Employee Cost	111.6	100.9		110.0	 	325.5	292.1	
Other Expenses	58.9	33.3		70.7	 	220.6	120.4	
EBITDA	638.8	530.2	20%	587.0	9%	1,737.1	1,518.2	14%
EBITDA Margin	23.7%	26.6%		26.7%	 	25.3%	26.4%	
Depreciation	103.2	88.0		99.4		298.7	254.3	
Finance Cost	337.2	289.9		320.8		976.6	816.1	
Share of Profit/ (Loss) from JV	-9.6	0.0		0.3		-9.2	1.4	
Profit Before Tax	188.9	152.3	24%	167.0	13%	452.7	449.1	1%
Tax	79.1	13.9		48.0		151.9	110.4	
Profit After Tax	109.8	138.4	-21%	119.0	-8%	300.8	338.7	-11%
PAT Margin	4.1%	6.9%		5.4%	 	4.4%	5.9%	



Company Overview



















INR 14,000+ Crs. Current Order Book**



10,000+ members in Ashoka Family



14,000 LANE Kms. of highway constructed



30,000 villages illuminated through Power T&D projects



CRISIL RATINGS AA-/STABLE Long Term A1+ Short Term



5 Year CAGR 17% Revenue **16%** EBITDA



0.37x Debt Equity Ratio* (Standalone)



Ashoka Buildcon Limited

Ashoka Concession Limited (ACL) (ABL owning 66% Stake, Balance with SBI Macquarie)

HAM Projects % Stake

	, 5 5 6 11 5
Kharar Ludhiana	100%
Ranastalam Anandpuram	100%
Ankleshwar Manubar Expressway	100%
Mallasandra Karadi Road	100%
Karadi Banwara Road	100%
Belgaum Khanapur Road	100%
Khairatunda Barwa Adda Road	100%

BOT Projects	% Stake

Belgaum Dharwad Road	100%
Dhankuni Kharagpur Road	100%
Sambalpur Baragarh Road	100%
Bhandara Maharashtra Road	100%
Durg Chattisgarh Road	100%
Jaora-Nayagaon Road	74%

ABL Own Projects	% Stake
Mudhol Nipani (BOT Annuity)	100%
Bagewadi Saundatti (BOT Annuity)	100%
Hungud Talikot (BOT Annuity)	100%
Kandi Ramsanpalle Road (HAM)	100%
Banwara Bettadahalli Road (HAM)	100%
Bettadahalli Shivamogga Road (HAM)	100%
Basawantpur Singnodi (HAM)	100%
Chennai ORR (BOT Annuity)	50%

Unison Enviro Private Limited (UEPL) (ABL owning 51% Stake, balance stake with Morgan Stanley Fund)

Unison Enviro Private Limited -

CGD

51.0%

Deal closed in February 2024 at an Final equity consideration of Rs. 562.09 Crores, out of which the Company has received Rs. 286.67 Crores for its 51% **Equity stake**

SPA signed with National Invest and Infrastructure Fund (NIIF)





Ashoka Buildcon Limited adds another success story in its portfolio as its subsidiary UEPL undergoes successful acquisition by Mahanagar Gas Limited

- ✓ Ashoka Buildcon Limited had started UEPL in the year 2015 with a focus to participate in government's efforts of providing cleaner energy to the citizens. The company bagged City Gas Distribution licenses in the G.A.s of Ratnagiri, Latur, Osmanabad, Davangere and Chitradurga Districts. Continuing its tradition of delivering excellence, team Ashoka was able to establish City Gas Distribution network in an impressive time frame. The company introduced new technologies and initiatives that are proving to be game changers in the industry
- ✓ Subsequent to the Share Purchase Agreement signed by Mahanagar Gas Limited with Unison Enviro Private Limited (UEPL) and its Shareholders, Ashoka Buildcon Limited (ABL) and an investment fund managed by Morgan Stanley India Infrastructure (MSII) for acquisition of 100% stake of ABL and MSII in UEPL, the transaction process has been completed
- ✓ The deal has been closed at an Final equity consideration of Rs. 562.09 Crore, out of which the Company has received Rs.286.67 Crore for its 51% stake

Speaking on the occasion, Mr. Ashish Kataria, Director of Ashoka Buildcon Limited and ExChairman of Unison Enviro Private Limited said,

"The transaction showcases ABL's ability to identify, implement and successfully divest in new and promising sectors. We have reiterated our commitment to give our investors a good return and help the country transition to cleaner energy. We thank our investor Morgan Stanley India Infrastructure for their contribution in making UEPL a successful venture"

Sale of Equity in subsidiary Unison Enviro Private Limited (UEPL) to Mahanagar Gas Ltd.

Unison Enviro Private Limited (UEPL)

Rs. 562 Crores

For 100% Equity







Sale of 100% Equity through Executed SPA with National Investment and Infrastructure Fund Ltd. (NIIF)

Chennai ORR Project (BOT Annuity)

Rs. 686 Crores

For 100% Equity

Sale of 18.9 Crs. equity shares in CORR, constituting 100% of the share capital of CORR, from the Company to NIIF

Completion of the transaction is subject to:

- The company acquiring 9.45 Crs. equity shares in CORR constituting 50% of the share capital of CORR held by GVR Infra Projects Limited
- Completion of certain conditions precedent including approval of the lenders of CORR and the Government of Tamil Nadu, through the Governor, represented by the Principal Secretary to the Government, Highways and Minor Ports Department

Sale of Equity through SPA with National Investment and Infrastructure Fund Ltd. (NIIF)

Jaora-Nayagaon Road Project

Rs. 691 Crores

For 100% Equity

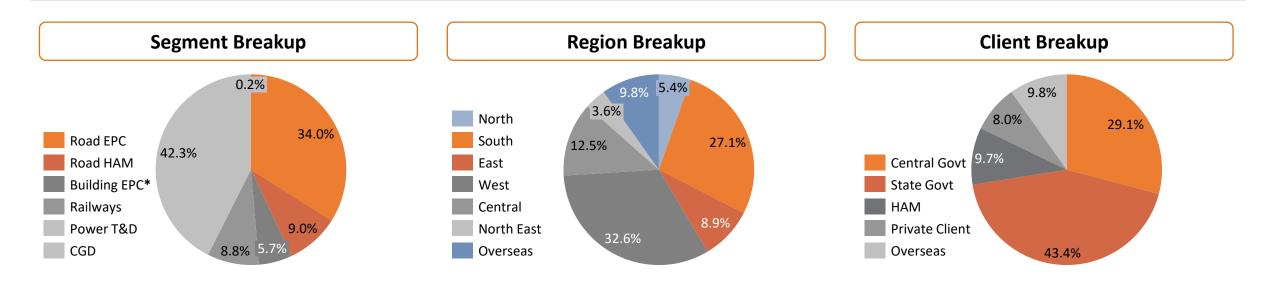
Subsidiaries of the Company, Ashoka Concessions Limited (ACL) and Viva Highways Limited, (VHL) have entered into a SPA with NIIF and Jaora Nayagaon Toll Road Company Pvt Ltd for 100% equity

Completion of the transaction is subject to:

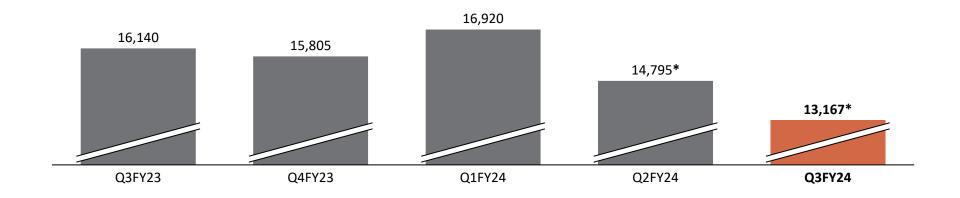
- ACL and/ or VHL acquiring balance shares in JTCL held by Macquarie SBI Infrastructure Investments Pte Ltd, SBI Macquarie Infrastructure Trust and other shareholders of JTCL
- Approval of the lenders of JTCL and the Madhya Pradesh Road Development Corporation Limited.







Order Book (Rs. Crs.)







	Segment		Rs. Crs.		Segment		Rs. Crs.		
	Roads		5,663		Other EPC Projects		7,504		
	Tumkur-Shivamoga IV, Karnataka	493			Rajasthan	50			
	Baswantpur to Singnodi	231			Jammu & Kashmir	112			
	Tumkur-Shivamoga III, Karnataka	121			Uttar Pradesh	508			
	Tumkur - Shivamoga II, Karnataka	70			Madhya Pradesh	682			
M	Tumkur - Shivamoga I, Karnataka	27	1,188		Bihar	503			
	Khrar - Ludhiana, Punjab	31		Power T&D	Maharashtra	3,285	5,573		
	Kandi Ramsanpalle, Telangana	10			Assam	26			
	Belgaum Khanapur	203			Benin	150			
	Others (HAM Projects)	1		Chhattisgarh	146				
	Panagarh to Palsit	301			-				
	Banur - Kharar	474			Others/ Miscellaneous	111			
	Pararia to Mohania NH319, Bihar	10			Jharkhand	110			
	Kwaram Taro, Assam	162			Gujarat	64			
	Khammam Cable Stay Bridge	146			Punjab	68			
	Mopa Airport	82		Railways	Madhya Pradesh	226	1,153	Additional Dro	Additional Proje
PC	Navi Mumbai International Airport	9	4,475		Assam	270			Additional Projection After Dec'23
	Belgaum Sankeshwar	513	,		Bihar	228			
	Guyana	570			Karnataka	187		CIDCO SBR 9 (I	CIDCO SBR 9 (M
	Others	30			EPC - Buildings*		746	_	Aurangabad to Bih
	Baraiyerhat-Heanko-Ramgarh Road,	576						JH Border (B	JH Border (BH)
	Bangadesh				CGD		32	TOTAL	TOTAL
	Aroor Tharavoor SPV Maintenance EPC Contracts	1,353 250			TOTAL (As on 31 st Dec'23)*		13,167	Current Order	Current Order Bo



All figures in Rs Crs.

			l	As per Financial Closure					As per Financial Closure				As per Actuals			
Projects (As on 31 st Dec 2023)	% Stake (ACL/ABL)	Status	TPC Est.	Grant Est.	Estimated Equity	PIM Contribution Est.	Estimated Debt	Grant Received	Equity Invested	PIM Received	Total Debt Drawn	No. of Annuity Received				
Kharar-Ludhiana	100%	COD	1,450	640	160	50	600	602	157	69	568	7				
Ranastalam-Anandpuram	100%	COD	1,040	475	110	40	415	469	105	53	391	6				
Vadodara Kim	100%	COD(P)	1,483	675	150	58	600	675	151	54	568	3				
Khairatunda-Barwa Adda	100%	COD	712	344	71	26	270	374	72	41	254	4				
Belgaum-Khanapur	100%	COD(P)	746	343	77	31	295	242	59	28	176	4				
Tumkur-Shivamogga –II	100%	COD(P)	1,006	487	97	37	385	468	97	54	294	-				
Tumkur-Shivamogga –I	100%	COD(P)	741	367	71	28	275	339	67	56	239	4				
Kandi-Ramsanpalle	100%	COD(P)	725	400	69	21	235	400	60	56	211	-				
Tumkur-Shivamogga –IV	100%	UC	1,127	553	88	56	430	290	76	70	195	-				
Tumkur-Shivamogga –III	100%	COD(P)	755	414	60	31	250	376	72	50	179	-				
Basawantpur Singnodi	100%	UC	1,082	509	144	39	390	319	57	17	168	-				
тот	AL		10,867	5,207	1,097	417	4,145	4,554	973	547	3,243					

COD – Commercial Operational Date

COD (P) - Commercial Operational Date(Provisional)

UC - Under Construction



All figures in Rs Crs.

Projects (Rs. Crs.) (As on 31 st Dec 2023)	% Stake	State / Client	Lane / Lanes Kms	Туре	Signing Date	Concession Period	Contract Ending Date	Grant/ Premium	Debt as on 31 st Dec 2023
				ACL Pro	ojects				
Belgaum Dharwad	100%	KN / NHAI	6 / 454.05	BOT (Toll), DBFOT	29-Jun-10	30 yrs	27-May-41	Premium of Rs. Rs. 31 Cr from Appointed Date with 5% increment pa	414
Dhankuni Karagpur	100%	WB / NHAI	6 / 668.40	BOT (Toll), DBFOT	20-Jun-11	25 yrs	31-Mar-37	Premium of Rs. Rs. 126 Cr from Appointed Date with 5% increment pa	1,126
Bhandara	100%	MH / NHAI	4 / 320	вот	18-Sept-07	20 yrs	15-Mar-28	Capital grant: Rs. 10 Cr	123
Durg	100%	CH / NHAI	4 / 330.4	ВОТ	23-Jan-08	20 yrs	19-Mar-29	Negative Grant: Rs. 1 Cr in 13 th year of Concession Period	157
Jaora – Nayagaon	74%	MP / MPRDC	4 / 511.24	вот	20-Aug-07	25 yrs	27-Oct-33	Premium of Rs. Rs. 15.4 Cr from SPCOD with 5% increment pa	90
Sambhalpur Bargarh	100%	OR / NHAI	4 / 352.8	BOT (Toll), DBFOT	29-Jun-10	30 yrs	13-Nov-41	Premium of Rs. Rs. 1.3 Cr from Appointed Date with 5% increment pa	696





Projects (Rs. Crs.)	Q3 FY24	Q3 FY23	Y-o-Y	9M FY24	9M FY23	Y-o-Y
		ACL	Projects			
Belgaum Dharwad	35.5	34.0	4.5%	103.4	99.2	4.2%
Dhankuni Karagpur	130.0	115.8	12.2%	378.7	344.9	9.8%
Bhandara	30.0	25.6	17.3%	84.2	70.0	20.3%
Durg	35.1	29.4	19.3%	98.0	80.3	22.1%
Jaora – Nayagaon	54.4	52.4	3.7%	168.2	152.7	10.1%
Sambalpur Bargarh	29.4	24.7	19.2%	86.0	70.5	22.0%
Sub Total	314.3	281.8	11.5%	918.4	817.6	12.3%





Mr. Ashok Katariya

Chairman

- In 1976, Mr. Katariya laid the foundation of the Company. A Gold medalist from College of Engineering Pune. A visionary, a leader, and a determined individual
- He is recipient of Lifetime Achievement award from the Association of Consulting Civil Engineers and Civil Engineer of the year 2017 by Institute of Engineers (India)



Mr. Satish Parakh Managing Director

- Mr. Parakh's association with Ashoka Group begin in 1982
- Under his leadership company has consolidated its position amongst the leading highway developers in the country
- He has spearheaded the company's diversification in Power (EPC) projects



Mr. Sanjay Londhe
Whole Time Director

- Mr. Londhe heads the execution of projects from their design stage to final commencement
- He possesses experience of more than 37 years
- He is the Member of National Safety Council's Governing body and CII National Committee on Roads & Highways (2023-24)



Mr. Ashish A. Kataria
Whole Time Director

- Mr. Ashish A. Kataria is MBA with Civil Engineering background
- Possesses an experience of more than 18 years. Involved in the successful completion of various Road Projects of ASHOKA
- Whole time Director of Ashoka Concessions Limited (ACL)



Mr. Paresh Mehta Chief Financial Officer

- Mr. Mehta heads Finance, Taxation and Accounting divisions of the group
- He is a Chartered Accountant with more than 33 years of experience across various corporates and sectors
- He has been associated with Ashoka Buildcon group for more than 30 years









Mr. Ashok Katariya Chairman



Mr. Satish Parakh **Managing Director**



Mr. Sanjay Londhe Whole Time Director



Mr. Ashish Kataria Whole Time Director



Mr. Sharadchandra **Abhyankar Independent Director**



Mr. Albert Tauro **Independent Director**



Mr. Gyan Chand Daga **Independent Director**



Mr. Mahendra Mehta **Independent Director**



Ms. Shilpa Hiran **Independent Director**

Current Signature Project - Mopa Airport Link Road, Goa



MOPA AIRPORT LINK ROAD - GOA Project Length: 6.58 km with elevated portion of 4.4 km

- A new airport for Goa has been built near village Mopa. At present the connectivity to the airport is through existing village road. However, being an international airport, a separate dedicated corridor is needed for direct connectivity
- Ashoka Buildcon has been entrusted with the responsibility to construct this corridor by the PWD (NH), Govt of Goa on behalf MoRTH, Govt of India









One of India's Longest 6 Lane Flyovers in Kerala (12.752 Kms)

- The elevated flyover being constructed by Ashoka runs between Aroor and Thuravoor.
- It is positioned above the existing NH 66

India's First 8 Lane Extra Dosed Cable Stayed Bridge Built in 33 Months

 Despite flood situations in 2 consecutive years and the pandemic, team Ashoka completed this prestigious 8 lanes bridge across Narmada river in Gujarat in Record time of 33 months





Bundelkhand Expressway: 3 Construction records set

- This prestigious project by UPEIDA was completed ahead of scheduled by team Ashoka and three records were et during the construction
- These include non-stop laying of 12,765 tonnes of DBM in 64 hours, non-stop laying of 19,756 tonnes of Bituminous concrete in 96 hours and completion of 13 concrete deck stabs in 46 days
































....and many more









Most Admired Company in Infrastructure Sector Award to ASHOKA BUILDCON LIMITED by the TIMES GROUP

Ashoka Buildcon has yet again taken center stage as it bags this prestigious award. The Award was handed over by Hon'ble Minister of Roads, Transport & Highways(GoI) and was received by Mr Satish Parakh (Managing Director) & Mr Ashish Katariya (Director), Ashoka Buildcon Limited

Construction Times Awards 2023 Best Executed Bridge Project Award

Achievement of Safety Health and Environment (Panagrah Palashit Road Project)





CIA Construction & Infrastructure Awards

Best Company in Bridges for Excellence in Construction of Superstructures



Employee Training campaign Award to Panagarh Palshit Road Project, Kolkata for implementation of safety trainings program at project





Corp Comm Vision and Innovation Awards

Excellence in building people connect through a Social Cause including nationwide road safety awareness programs





Historical Financial Details









Standalone

Consolidated

Particulars (Rs. Crs.)	FY23	FY22	Y-o-Y	FY23	FY22	Y-o-Y
Revenue from Operations	6,372.3	4,644.6	37%	8,100.5	5,999.0	35%
Other Income	105.7	145.7		134.6	148.2	
Total Revenue	6,478.0	4,790.3	35%	8,235.1	6,147.2	34%
Operating Expenses	5,524.7	3,801.1		5,561.4	3,710.4	
Employee Cost	191.5	181.1		387.8	354.1	
Other Expenses	122.5	106.7		182.5	145.4	
EBITDA	639	701.3	-9%	2,103.4	1,937.3	9%
EBITDA Margin	9.9%	14.6%		25.5%	31.5%	
Depreciation	74.2	69.7		341.1	338.2	
Finance Cost	141.0	85.6		1,103.8	1,003.8	
Share of Profit/ (Loss) from JV	-	-		1.7	10.9	
Profit Before Tax Before Exceptional (Gain)/Expense	424.1	546.0	-22%	660.2	606.2	9%
Exceptional (Gain)/ Expense	-349.2*	769.6**		72.0	-326.0	
Profit before Tax After Exceptional (Gain)/Expense	773.3	-223.6	NA	588.2	932.2	-37%
Tax	102.0	85.1		215.3	160.8	
Profit After Tax	671.3	-308.6	NA	372.9	771.4	-52%
PAT Margin	10.4%	NA		4.5%	12.5%	

^{*}Reversal of impairment on its investment/loans in its subsidiaries including ACL

^{**}Impairment on investment / Loans in subsidiaries including ACL





Assets (Rs. Crs.)	Mar'23	Mar'22
Non - Current Assets	2,048.6	1,598.9
Property Plant & Equipments	273.2	262.2
Capital Work In Progress	28.5	1.8
Intangible assets	3.9	7.3
Right of use asset	5.0	9.4
Financial Assets		
(i) Investments	1,353.7	1,062.8
(ii) Trade receivables	157.8	64.6
(iii) Loans	-	-
(iv) Other Financial Assets	41.7	38.6
Deferred Tax Assets (Net)	68.3	58.2
Other Non - Current Assets	116.5	94.1
Non Current Tax Assets (Net)	-	-
Current Assets	4,338.0	3,341.2
Inventories	298.4	187.7
Contract Assests	1,351.1	813.4
Financial Assets		
(i) Trade receivables	991.6	1,048.3
(ii) Cash and cash equivalents	56.6	38.8
(iii) Bank Balance & Other than above	129.9	105.2
(iv) Loans	1,000.5	777.9
(v) Other Financial Assets	85.5	22.9
Current Tax Assets (Net)	-	-
Other Current Assets	424.7	347.0
Assets Held for Sale	813.5	425.9
Total Assets	7,200	5,366

Equity & Liabilities (Rs. Crs.)	Mar'23	Mar'22	
Total Equity	3,369.7	2,698.7	
Share Capital	140.4	140.4	
Other Equity	3,229.4	2,558.4	
Non-Current Liabilities	626.5	565.8	
Contract Liability	383.9	238	
Financial Liabilities			
(i) Borrowings	75.5	162.9	
(ii) Lease Liability	2.1	4.8	
(iii) Trade Payable	120.3	104.2	
Provisions	44.6	55.9	
Deferred Tax Liabilities (Net)	-	-	
Current Liabilities	3,160.6	2,101.6	
Contract Liability	723.6	371.8	
Financial Liabilities			
(i) Borrowings	921.8	396.4	
(ii) Trade Payables	1,020.4	807.9	
(iii) Financial Guarantee Liability	5.1	5.3	
(iv) Lease Liability	2.6	4.7	
(v) Other Financial Liabilities	59.7	53.9	
Obligation towards Investor in Subsidiary	384.0	424.0	
Current tax liabilities (net)	3.3	1.2	
Provisions	21.5	21.9	
Other current liabilities	18.6	14.4	
Total Equity & Liabilities	7,200	5,366	



Consolidated Balance Sheet



Assets (Rs. Crs.)	Mar'23	Mar'22	
Non - Current Assets	1,293.8	4,101.5	
Property Plant & Equipments	286.8	406.9	
Capital Work In Progress	62.3	72.6	
Investment Property	34.7	33.6	
Intangible assets	3.9	854.7	
Right of use asset	3.2	13.4	
Contract Assets	-	449.6	
Financial Assets			
(i) Investments	30.1	30.2	
(ii) Trade receivables	157.5	64.6	
(iii) Loans	4.3	7.3	
(iv) Other Financial Assets	43.5	145.6	
Receivable under service concessions arrangement	407.5	1,628.3	
Deferred Tax Assets	79.7	90.8	
Other Non - Current Assets	63.6	176.4	
Non Current Tax Assets (Net)	114.6	127.6	
Current Assets	4,782.6	4,799.5	
Inventories	560.5	449.9	
Contract Assests	1,407.1	1,193.9	
Financial Assets			
(i) Investments	-	34.5	
(ii) Trade receivables	909.9	764.2	
(iii) Cash and cash equivalents	174.0	369.5	
(iv) Bank Balance & Other than above	351.9	359.9	
(v) Loans	12.6	8.8	
(vi) Other Financial Assets	86.8	25.5	
Receivable under service concessions arrangement	738.9	1,027.2	
Other Current Assets	540.8	566.2	
Assets Held for Sale	11,068.9	6,564.4	
Total Assets	17,145.2	15,465.0	

Equity & Liabilities (Rs. Crs.)	Mar'23	Mar'22	
Total Equity	1,974.8	1,599.9	
Share Capital	140.4	140.4	
Other Equity	1,614.2	1,240.5	
Non-Controlling Interest	220.2	219.1	
Non-Current Liabilities	1,427.6	3,706.8	
Contract Liability	363.5	264.0	
Financial Liabilities			
(i) Borrowings	763.9	2,936.4	
(ii) Lease Liability	1.6	6.8	
(iii) Trade Payable	120.3	104.2	
(iv) Other financial liability	98.5	274.0	
Provisions	48.8	60.9	
Deferred Tax Liabilities (Net)	21.3	60.5	
Other non-current liablities	9.6	-	
Current Liabilities	4,380.0	3,459.8	
Contract Liability	749.0	392.8	
Financial Liabilities			
(i) Borrowings	1,141.9	687.0	
(ii) Trade Payables	1,060.6	859.4	
(iii) Financial Guarantee Liability		-	
(iv) Lease Liability	1.3	5.2	
(v) Other Financial Liabilities	90.2	184.0	
Obligation towards Investor in Subsidiary	1,272.0	1,200.0	
Current tax liabilities (net)	5.9	11.6	
Provisions	24.5	90.7	
Other current liabilities	34.4	29.2	
Liabilities held for sale	9,362.8	6,698.9	
Total Equity & Liabilities	17,145.2	15,465.0	





Standalone

Consolidated

Particulars (Rs. Crs.)	Mar'23	Mar'22	Mar'23	Mar'22
Profit Before Exceptional Items & Tax	773.3	-223.6	588.2	932.2
Adjustments for: Non-Cash / Other Items	-247.9	769.9	1,378.4	861.5
Operating profit before working capital changes	525.4	546.3	1,966.6	1,793.7
Changes in working capital	-313.7	-233.7	-1,301.5	-1,256.7
Cash generated from operations	211.7	312.5	665.2	537.0
Direct taxes paid (net of refund)	-138.9	-151.5	-172.9	-184.3
Net Cash from Operating Activities	72.8	161.1	492.2	352.8
Net Cash from Investing Activities	-390.9	-251.7	-264.0	-232.6
Net Cash from Financing Activities	335.9	25.5	-311.2	-35.0
Net Increase/(Decrease) in cash and cash equivalents	17.8	-65.2	-129.6	85.2
Add: Cash & Cash equivalents at the beginning of the period	38.8	104.0	423.8	338.6
Cash & Cash equivalents at the end of the period	56.6	38.8	294.2	423.8





ACL Projects

Company	Project	Period	FY20	FY21	FY22	FY23	FY24	% Rise
Ashoka Belgaum Dharwad Tollway Ltd.	Belgaum Dharwad Project	Q1	23.7	11.8	18.9	33.9	35.2	3.8%
		Q2	21.3	20.1	25.1	31.3	32.7	4.4%
		Q3	23.4	27.7	29.8	34.0	35.5	4.5%
	Troject	Q4	22.6	29.3	30.5	35.8		
			91.0	88.9	104.3	135.0		
		Q1	90.5	53.6	84.9	117.4	126.7	7.9%
		Q2	91.5	93.3	97.1	111.6	122.0	9.3%
Ashoka Dhankuni	Dhankuni Karagpur Project	Q3	90.7	107.0	104.3	115.8	130.0	12.2%
Karagpur Tollway Ltd.		Q4	87.9	104.3	107.3	121.9		
			360.5	358.2	393.6	466.8		
	Bhandara Project	Q1	17.4	11.7	16.8	22.3	27.6	24.2%
		Q2	16.8	17.9	20.1	22.2	26.6	20.0%
Ashoka Highways (Bhandara) Ltd.		Q3	18.0	21.4	20.9	25.6	30.0	17.3%
(Bhahaara) Eta.		Q4	18.2	21.7	22.3	27.9		
			70.5	72.7	80.1	97.9		
	Durg Project	Q1	19.8	13.1	19.3	25.2	31.6	25.5%
Ashoka Highways (Durg) Ltd.		Q2	19.0	19.7	23.0	25.7	31.3	22.0%
		Q3	20.0	23.7	23.9	29.4	35.1	19.3%
		Q4	20.1	24.3	25.5	32.2		
			78.9	80.7	91.6	112.4		





ACL Projects

Company	Project	Period	FY20	FY21	FY22	FY23	FY24	% Rise
Jaora - Nayagaon Toll Road Company Pvt Ltd.	Jaora – Nayagaon Road Project	Q1	46.0	22.5	36.8	49.1	57.5	17.2%
		Q2	43.2	42.4	45.2	51.2	56.3	10.0%
		Q3	43.9	44.9	43.7	52.4	54.4	3.7%
		Q4	42.4	45.5	46.7	54.3		
			175.4	155.4	172.5	207.1		
Ashoka Sambalpur Bargarh Tollway Ltd	Sambalpur Bargarh Project	Q1	17.1	10.7	17.3	24.0	28.4	18.7%
		Q2	16.6	17.0	17.9	21.8	28.1	28.9%
		Q3	16.4	19.1	19.5	24.7	29.4	19.2%
		Q4	17.3	20.5	20.8	27.3		
			67.4	67.3	75.5	97.8		



Ashoka Buildcon Ltd.

THANK YOU

Company: Ashoka Buildcon Limited

CIN: L45200MH1993PLC071970



Mr. Paresh Mehta (CFO)

paresh.mehta@ashokabuildcon.com

Tel: 0253 - 6633705

Investor Relations: Strategic Growth Advisors (SGA)

CIN: U74140MH2010PTC204285

SGA Strategic Growth Advisors

Mr. Jigar Kavaiya / Mr. Harsh Shah

<u>Jigar.kavaiya@sqapl.net / harsh.shah@sqapl.net</u>

Tel: +91 99206 02034 / +91 97689 74808