

Ashoka Buildcon Limited

Developing Infrastructure for Better Tomorrow





RESULT UPDATE PRESENTATION | Q3 FY23

Disclaimer



This presentation and the accompanying slides (the "Presentation"), which have been prepared by Ashoka Buildcon Limited (the "Company"), have been prepared solely for information purposes and do not constitute any offer, recommendation or invitation to purchase or subscribe for any securities, and shall not form the basis or be relied on in connection with any contract or binding commitment whatsoever. No offering of securities of the Company will be made except by means of a statutory offering document containing detailed information about the Company.

This Presentation has been prepared by the Company based on information and data which the Company considers reliable, but the Company makes no representation or warranty, express or implied, whatsoever, and no reliance shall be placed on, the truth, accuracy, completeness, fairness and reasonableness of the contents of this Presentation. This Presentation may not be all inclusive and may not contain all of the information that you may consider material. Any liability in respect of the contents of, or any omission from, this Presentation is expressly excluded.

Certain matters discussed in this Presentation may contain statements regarding the Company's market opportunity and business prospects that are individually and collectively forward-looking statements. Such forward-looking statements are not guarantees of future performance and are subject to known and unknown risks, uncertainties and assumptions that are difficult to predict. These risks and uncertainties include, but are not limited to, the performance of the Indian economy and of the economies of various international markets, the performance of the industry in India and world-wide, competition, the company's ability to successfully implement its strategy, the Company's future levels of growth and expansion, technological implementation, changes and advancements, changes in revenue, income or cash flows, the Company's market preferences and its exposure to market risks, as well as other risks. The Company's actual results, levels of activity, performance or achievements could differ materially and adversely from results expressed in or implied by this Presentation. The Company assumes no obligation to update any forward-looking information contained in this Presentation. Any forward-looking statements and projections made by third parties included in this Presentation are not adopted by the Company and the Company is not responsible for such third party statements and projections.



Key Highlights - Q3FY23 (1/3)

Sale of equity stake in JNTCL in December, 2022

- Subsidiaries of the Company, Ashoka Concessions Limited (ACL) and Viva Highways Limited, (VHL) have entered into a SPA with National Investment and Infrastructure Fund Limited and JNTCL.
- The total value of the equity is Rs. 691 Crs.

Sector 2022 Extension in Concession Period for Durg Project in October, 2022

Ashoka Highways Durg Limited, a step-down subsidiary of the Company, has received an extension of a total of 240 days in the Concession Period from the end date of the concession period i.e. July 22, 2028, to March 19, 2029.

Financial Closure for Baswantpur to Singnodi Project of Rs.1,079 Crs. in October, 2022

Development of 6 lane Access Controlled Greenfield highway, Baswantpur to Singnodi Section on HAM. The concession agreement was executed in May 2022, with the construction period of 912 days from Appointed Date and the operation period of 15 years from CoD and FC date i.e 12.10.2022.



Key Highlights – Q3FY23 (2/3)

Receipt of Provisional Certificate CoD for HAM Project (Tumkur – Shivamogga) in November, 2022

- Declared 'October 26, 2021' as the CoD for its HAM Project of NHAI viz. Construction of Four Laning of Tumkur Shivamogga, from Mallasandra to Karadi Village on HAM.
- Eligible for receipt of Annuity payments from NHAI for the operation period of 15 years at the interval of every 6 months from CoD.
- Seceipt of Provisional Certificate CoD for HAM Project (Kandi to Ramsanpalle) in January, 2023
 - Declared as the CoD on November 19, 2022, for its HAM Project of NHAI for the Project viz. Four laning from Kandi to Ramsanpalle in Telangana on HAM.
 - Eligible for receipt of Annuity payments from NHAI for the operation period of 15 years at the interval of every 6 months.

L1 for EPC Project in Kerala of Rs.1,668.5 Crs. in November, 2022 followed by LOA in December, 2022

- LOA received for the project viz. Request for proposal for Construction of 6-lane Elevated Corridor along with the development of existing 4-lane road at ground level from Aroor to Thuravoor Thekku in Kerala on EPC mode.
- The accepted Bid Project Cost for the Project is Rs.1,668.5 Crore.

LOA for EPC Project in Bihar of Rs. 2,161 Crs. in January, 2023

- Received LOA from NHAI for the Project viz. Request for proposal for Construction of Four Lane Elevated Corridor and at-grade improvements of Danapur – Bihta Section with providing connectivity to the existing RoB near Danapur station & at-grade improvements to Four lane section on Danapur side and Upgradation of existing Two-lane carriageway to Four Lane carriageway of Bihta - Koilwar section in Bihar on EPC Mode.
- The accepted Contract Value for the Project is Rs. 2,161 Crs.



Key Highlights – Q3FY23 (3/3)

Award for Projects of Rs.754.57 Crs. for Madhya Pradesh PoorvKshetra Vidyut Vitaran Company Ltd. in December, 2022


Supply, Installation, Testing and Commissioning of New 11 KV Lines, LT Line on AB cable, Distribution Transformer Substation and Supporting
works in Balaghat circle, Satna circle and Rewa circle of MPPKVVCL, Jabalpur company area.

LOI for Dakshinanchal Vidyut Vitran Nigam Ltd. Project of Rs. 807.64 Crs. in January, 2023

- Development of distribution infrastructure at Aligarh-2 Zone and Agra-1 Zone.
- The aggregate accepted Bid Project Value for the Projects is Rs. 807.64 Crs.

ABL - Business Structure – Pre & Post Transaction





6 Belgaum Khanapur Road

7 Khairatunda Barwa Adda Road

100.0%

100.0%

SPA with NIIF for aggregate consideration of Rs. 686 Crs

6



Sale of equity through SPA with

National Investment and Infrastructure

Fund Ltd. (NIIF)

Sale of entire share capital to Galaxy **Investments II Pte. Ltd.** (KKR-owned entity)

Asset	Consideration	Asset	Consideration		Asset	Consideration		
Ashoka Highways		Chennai ORR		Jaora-Nayagaon Road Rs 691 Cr				
(Bhandara) Ltd.			quity shares in CORR, % of the share capital of ompany to NIIF		• Subsidiaries of the Co Concessions Limited	(ACL) and Viva		
Ashoka Highways (Durg) Ltd.		-	ransaction is subject to: uiring 9.45 Crs equity			YHL) have entered into a ora Nayagaon Toll Road % equity.		
Ashoka Belgaum Dharwad	Rs 1,337 Cr	shares in CORR co capital of CORR h	onstituting 50% of the share eld by GVR Infra Projects		Completion of the trans	saction is subject to:		
Tollway Ltd.			npletion of certain conditions precedent		 ACL and/ or VHL acqu JTCL held by Macquai Investments Pte Ltd, S 			
Ashoka Sambalpur Baragarh Tollway Ltd.		and the Governm	al of the lenders of CORR ent of Tamil Nadu, through presented by the Principal			and other shareholders		
Ashoka Dhankuni Kharagpur Tollway Ltd.			Government, Highways and		Approval of the lende Madhya Pradesh Road Corporation Limited.	d Development		

Sale of 100% equity through Executed

SPA with National Investment and

Infrastructure Fund Ltd. (NIIF)

Expect to make a payment of Rs. 1,200 Crs to SBI Macquarie for a complete exit



Standalone Profitability Highlights

Rs Crs.	Q3FY23	Q3FY22	Y-o-Y (%)	Q2FY23	Q-o-Q (%)	9MFY23	9MFY22	Y-o-Y (%)
Total Income from Operations	1,560	1,104		1,280		4,319	3,032	
Other Income	30	29		30		91	135	
REVENUE	1,590	1,133	40.4%	1,310	21.4%	4,410	3,168	39.2%
Operating Expenses	1442	983		1168		3,945	2,686	
EBITDA	147	150	-1.6%	142	4.1%	465	482	-3.4%
EBITDA margin	9.3%	13.2%		10.8%		10.5%	15.2%	
Interest	39	25		36		95	62	
Depreciation	20	17		18		55	49	
Profit before Exceptional Items and Tax	89	108		87		315	370	
Tax	22	32		22		79	97	
Profit After Tax	67	76	-12.3%	65	1.9%	237	273	-13.4%
PAT Margin	4.2%	6.7%		5.0%		5.4%	8.6%	
Exceptional gain/(Loss)	0	-770		0		0	-770	
PAT (after exceptional items)	67	-694		65		237	-497	




Consolidated Profitability Highlights

Rs Crs.	Q3FY23	Q3FY22	Y-o-Y (%)	Q2FY23	Q-o-Q (%)	9MFY23	9MFY22	Y-o-Y (%)
Total Income from Operations	1,956	1,441		1,808		5,642	3,989	
Other Income	40	35		37		115	102	
REVENUE	1,996	1,475	35.3%	1,845	8.2%	5,757	4,090	40.8%
Operating Expenses	1,466	1,042		1,378		4,239	2,786	
EBITDA	530	433	22.4%	467	13.6%	1,518	1,305	16.4%
EBITDA margin	26.6%	29.4%		25.3%		26.4%	31.9%	
Interest	290	255		276		816	744	
Depreciation	88	87		82		254	221	
Profit/(Loss) from Associates & JVs accounted for using Equity Method	0	4		-4		1	7	
PBT	152	95		104		449	346	
Tax	14	32		38		110	126	
Profit After Tax	138	63	118.7%	66	110.7%	339	221	53.5%
PAT Margin	6.9%	4.3%		3.6%		5.9%	5.4%	
Exceptional gain/(Loss)	0	326		0		0	326	
PAT (after exceptional items)	138	389	-64.5%	66	110.7%	339	547	-38.0%

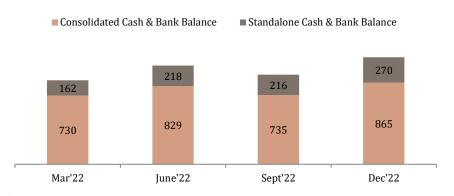
Debt Profile as of December 2022





Consolidated Debt beak-up (Rs. Crs)									
Standalone debt	846								
Project debt	5,942								
NCDs (ACL)	200								
Total Debt	6,987								
Project Debt excld. assets held for sale	4,154								
Project Debt of assets held for sale	2,833								
Cash & Bank Balance	865								

Cash & Bank Balance Break up (Rs. Crs)



Standalone Debt beak-up (Rs. Crs)
- Equipment loan	146
- Working capital	699
Total	846
Cash & Bank Balance	270





EPC BUSINESS HIGHLIGHTS

Current EPC order backlog of Rs. 192 Bn (Rs 161 Bn as of Dec'22)

legment		Rs. Crs
Roads		8,855
IAM		2,363
Tumkur-Shivamoga IV, Karnataka	794	
Tumkur - Shivamoga II, Karnataka	203	
Tumkur-Shivamoga III, Karnataka	254	
Kandi Ramsanpalle, Telangana	35	
Tumkur - Shivamoga I, Karnataka	75	
Belgaum - Khanapur, Karnataka	203	
Khrar - Ludhiana, Punjab	35	
Baswantpur to Singnodi	734	
Others (HAM Projects)	29	
EPC		6,492
Panagarh to Palsit	935	
Banur - Kharar	606	
Pararia to Mohania NH319, Bihar	188	
Arrah to Pararia NH319, Bihar	15	
Kwaram Taro, Assam	286	
TOT EPC	129	
Mopa Airport	445	
Navi Mumbai International Airport	168	
Belgaum Sankeshwar	804	
Guyana	815	
Others	6	
Aroor Tharavoor	1,668	1
SPV Maintenance EPC Contracts	428	1

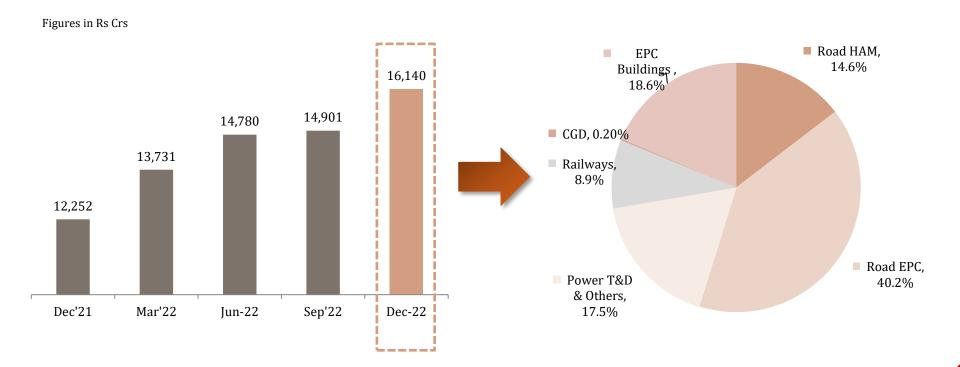
Segment		Rs. Crs
Others EPC Projects		7,285
Power T&D		2,820
Rajasthan	408	
Jammu & Kashmir	328	1
Uttar Pradesh	27	T 1 1
Madhya Pradesh	888	1
Bihar	25	1
Maharashtra	606	1
Assam	85	
Benin	148	1
Others/ Miscellaneous	306	
Railways		1,439
Jharkhand	243	
Gujarat	168	
Punjab	105	T
MP	2	1
Assam	505	
Bihar	186	
Karnataka	230	
EPC – Buildings		2,996
CGD		29
Total (as on 31-Dec-22)		16,140
Projects Added After December 2022		
Power Agra 1 Zone (Uttar Pradesh)	371	1
Power Aligrah 2 Zone (Uttar Pradesh)	314	1
Power Surajpur – CHH (Chhattisgarh)	164	T
Road – Danapur (Bihar)	2,161	
Total		19,150
		12

12

NSHOKN

Order Book- Break-up





13

JSHOK

Figures in Rs Crs

HAM Project Portfolio - Status

.

							Figures III AS CIS					
Projects	% Stake (ACL/ABL)	Status	TPC (E)	Grant (E)	Estimated Equity (E)	PIM Contribution (E)	Estimated Debt (E)	Grant Received*	Equity Invested	PIM Received	Total Debt Drawn*	Annuity Received (Annuity+int)
Kharar-Ludhiana	100%	COD	1,450	640	160	50	600	595	157	53	568	288
Ranastalam-Anandpuram	100%	COD(P)	1,040	475	110	40	415	475	105	47	391	185
Vadodara Kim	100%	COD(P)	1,483	675	150	58	600	675	151	54	577	73
Khairatunda-Barwa Adda	100%	COD	712	344	71	26	270	374	72	41	254	75
Belgaum-Khanapur	100%	COD(P)	746	343	77	31	295	270	59	28	176	55
Tumkur-Shivamogga –II	100%	UC	1,006	487	97	37	385	414	90	27	275	
Tumkur-Shivamogga –I	100%	COD(P)	741	367	71	28	275	305	67	19	231	
Kandi-Ramsanpalle	100%	COD(P)	725	400	69	21	235	423	60	39	177	
Tumkur-Shivamogga –IV	100%	UC	1,127	553	88	56	430	119	51	21	0	
Tumkur-Shivamogga–III	100%	UC	755	414	60	31	250	280	53	19	73	
Basawantpur Singnodi	100%	UC	1,082	509	144	39	390	0	36	0	0	
Total			10,866	5,207	1,096	418	4,145	3,930	901	349	2,723	676

COD(P) - Commercial Operational Date (Provisional)

UC - Under Construction

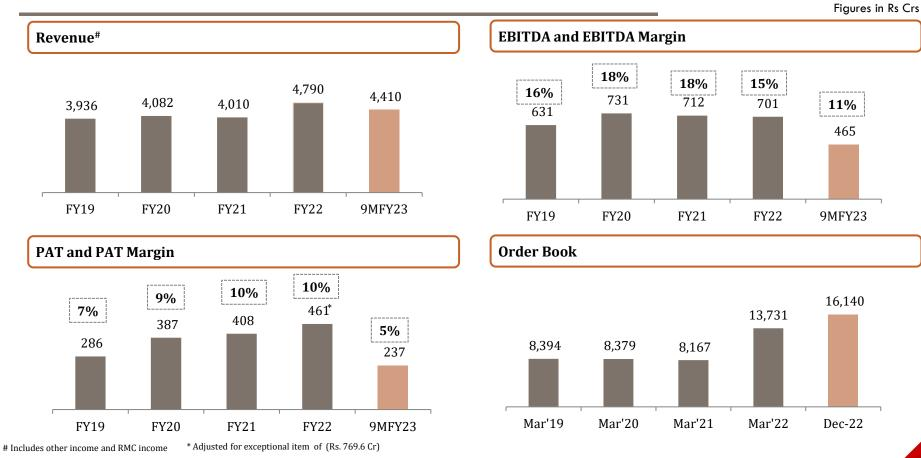
COD- Commercial Operational Date

E – Estimated

*as of December 31st,2022

EPC business financial performance





15





DEVELOPMENT BUSINESS

Gross toll collection



(Rs. Crs)	Q3FY23	Q3FY22	Y-o-Y (%)	Q2FY23	Q-o-Q (%)
ACL Projects					
Belgaum Dharwad	34.0	29.8	13.8%	31.3	8.4%
Dhankuni - Kharagpur	115.8	104.3	11.0%	111.6	3.7%
Bhandara	25.6	20.9	22.1%	22.2	15.3%
Durg	29.4	23.9	23.2%	25.7	14.5%
aora - Nayagaon	52.4	43.7	19.9%	51.2	2.4%
Sambalpur	24.7	19.5	26.9%	21.8	13.0%
Sub-total	281.8	242.1	16.4%	263.9	6.8%
ABL Owned Projects					
Wainganga Bridge	9.5	8.9	7.0%	9.0	6.0%
Sub-total	9.5	8.9	7.0%	11.8	-19.0%
Grand Total	291.4	251.0	16.1%	275.6	5.7%

17

JSHOK

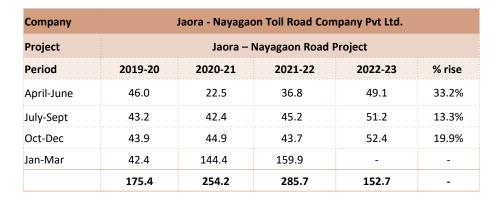
Toll collection: ACL projects

Company	ny Ashoka Belgaum Dharwad Tollway Ltd.						Ashoka Dhankuni Karagpur Tollway Ltd.				
Project	Diject Belgaum Dharwad Project riod 2019-20 2020-21 2021-22 2022-23 % rise ril-June 23.7 11.8 18.9 33.9 79.09					Project	Dhankuni Karagpur Project				
Period	2019-20	2020-21	2021-22	2022-23	% rise	Period	2019-20	2020-21	2021-22	2022-23	% rise
April-June	23.7	11.8	18.9	33.9	79.0%	April-June	90.5	53.6	84.9	117.4	38.3%
July-Sept	21.3	20.1	25.1	31.3	24.9%	July-Sept	91.5	93.3	97.1	111.6	15.0%
Oct-Dec	23.4	27.7	29.8	34.0	13.9%	Oct-Dec	90.7	107.0	104.3	115.8	11.0%
Jan-Mar	22.6	29.3	96.9	-	-	Jan-Mar	87.9	104.3	365.0	-	-
	91.0	88.9	170.8	99.2	-		360.5	358.2	651.2	344.9	-

Company		Ashok	a Highways (Bh	andara) Ltd.		Company	Ashoka Highways (Durg) Ltd.				
Project	Bhandara Project 2019-20 2020-21 2021-22 2022-23 % rise				Project						
Period	2019-20	2020-21	2021-22	2022-23	% rise	Period	2019-20	2020-21	2021-22	2022-23	% rise
April-June	17.4	11.7	16.8	22.3	32.5%	April-June	19.8	13.1	19.3	25.2	30.8%
July-Sept	16.8	17.9	20.1	22.2	10.1%	July-Sept	19.0	19.7	23.0	25.7	11.8%
Oct-Dec	18.0	21.4	20.9	25.6	22.1%	Oct-Dec	20.0	23.7	23.9	29.4	23.2%
Jan-Mar	18.2	21.7	74.4	-	-	Jan-Mar	20.1	24.3	85.0	-	-
	70.5	72.7	132.2	70.0	-		78.9	80.7	151.1	80.3	-

Figures in Rs Crs

Toll collection: ACL projects



Company	ompany Ashoka Sambhalpur Bargarh Tollway Ltd.										
Project	Sambhalpur Bargarh Project										
Period	2019-20	2020-21	2021-22	2021-22	% rise						
April-June	17.1	10.7	17.3	24.0	38.1%						
July-Sept	16.6	17.0	17.9	21.8	22.2%						
Oct-Dec	16.4	19.1	19.5	24.7	26.9%						
Jan-Mar	17.3	62.7	70.0	-	-						
	67.4	109.5	124.7	70.5	-43.5%						

Figures in Rs Crs



Toll collection: ABL owned projects

Company	Abhijeet Ashoka Infrastructure Pvt. Ltd.					
Project		Wainganga Bridge				
Period	2019-20	2020-21	2021-22	2022-23	% rise	
April-June	7.7	4.9	7.5	9.6	27.6%	
July-Sept	7.2	7.9	9.0	9.0	0.3%	
Oct-Dec	7.4	9.3	8.9	9.5	6.5%	
Jan-Mar	7.5	9.6	9.4	-	-	
	29.8	31.7	34.9	28.1	-	











FOR FURTHER INFORMATION, PLEASE CONTACT:

Ashoka Buildcon Limited

Ashoka Buildcon Limited Mr. Paresh Mehta paresh.mehta@ashokabuildcon.com

CIN : L45200MH1993PLC071970 S. No. 861, Ashoka House, Ashoka Marg, Nashik - 422 011 Tel. No. 0253 - 6633705

www.ashokabuildcon.com



Stellar IR Advisors Pvt. Ltd. Mr. Gaurang Vasani vgaurang@stellar-ir.com

CIN : U74900MH2014PTC259212 A-405, Kanakia Wall Street, Andheri (East), Mumbai 400 093 Tel. No. 022 6239 8024

www.stellar-ir.com